CS152: Programming Languages

Lecture 2 — Syntax

Dan Grossman Spring 2011

Finally, some formal PL content

For our first *formal language*, let's leave out functions, objects, records, threads, exceptions, ...

What's left: integers, mutable variables, control-flow

(Abstract) syntax using a common metalanguage:

"A program is a statement s, which is defined as follows"

```
\begin{array}{llll} s & ::= & \mathsf{skip} \mid x := e \mid s; s \mid \mathsf{if} \ e \ s \ s \mid \mathsf{while} \ e \ s \\ e & ::= & c \mid x \mid e + e \mid e * e \\ (c & \in & \{\ldots, -2, -1, 0, 1, 2, \ldots\}) \\ (x & \in & \{x_1, x_2, \ldots, y_1, y_2, \ldots, z_1, z_2, \ldots, \ldots\}) \end{array}
```

Syntax Definition

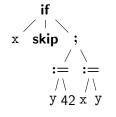
```
\begin{array}{lll} s & ::= & \mathsf{skip} \mid x := e \mid s; s \mid \mathsf{if} \ e \ s \ s \mid \mathsf{while} \ e \ s \\ e & ::= & c \mid x \mid e + e \mid e * e \\ (c & \in & \{\ldots, -2, -1, 0, 1, 2, \ldots\}) \\ (x & \in & \{\mathtt{x}_1, \mathtt{x}_2, \ldots, \mathtt{y}_1, \mathtt{y}_2, \ldots, \mathtt{z}_1, \mathtt{z}_2, \ldots, \ldots\}) \end{array}
```

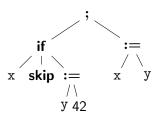
- ▶ Blue is metanotation: ::= for "can be a" and | for "or"
- Metavariables represent "anything in the syntax class"
- By abstract syntax, we mean that this defines a set of trees
 - Node has some label for "which alternative"
 - Children are more abstract syntax (subtrees) from the appropriate syntax class

Examples

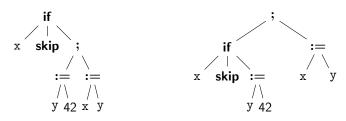
$$s ::= \operatorname{skip} | x := e | s; s | \operatorname{if} e s s | \operatorname{while} e s$$

$$e ::= c | x | e + e | e * e$$





Comparison to ML

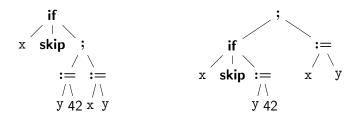


```
If(Var("x"),Skip,Seq(Assign("y",Const 42),Assign("x",Var "y")))
Seq(If(Var("x"),Skip,Assign("y",Const 42)),Assign("x",Var "y"))
```

Very similar to trees built with ML datatypes

- lacktriangle ML needs "extra nodes" for, e.g., "e can be a c"
- Also pretending ML's int is an integer

Comparison to strings



We are used to writing programs in concrete syntax, i.e., strings

That can be ambiguous: if x skip y := 42 ; x := y

Since writing strings is such a convenient way to represent trees, we allow ourselves parentheses (or defaults) for disambiguation

Trees are our "truth" with strings as a "convenient notation"

if x skip (y := 42; x := y) versus (if x skip y := 42); x := y

Last word on concrete syntax

Converting a string into a tree is parsing

Creating concrete syntax such that parsing is unambiguous is one challenge of *grammar design*

- ► Always trivial if you require enough parentheses or keywords
 - Extreme case: LISP, 1960s; Scheme, 1970s
 - Extreme case: XML, 1990s
- ▶ Very well studied in 1970s and 1980s, now typically the least interesting part of a compilers course

For the rest of this course, we start with abstract syntax

▶ Using strings only as a convenient shorthand and asking if it's ever unclear what tree we mean

Inductive definition

$$s ::=$$
 skip $| x := e | s; s |$ if $e s s |$ while $e s$ $e ::= c | x | e + e | e * e$

This grammar is a finite description of an infinite set of trees

The apparent self-reference is not a problem, provided the definition uses well-founded induction

Just like an always-terminating recursive function uses self-reference but is not a circular definition!

Can give precise meaning to our metanotation & avoid circularity:

- ▶ Let $E_0 = \emptyset$.
- For i>0, let E_i be E_{i-1} union "expressions of the form c, x, e_1+e_2 , or e_1*e_2 where $e_1,e_2\in E_{i-1}$ ".
- lacksquare Let $E=\bigcup_{i>0}E_i$.

The set $oldsymbol{E}$ is what we mean by our compact metanotation

Inductive definition

$$s ::= \operatorname{skip} | x := e | s; s | \operatorname{if} e s s | \operatorname{while} e s$$

$$e ::= c | x | e + e | e * e$$

- ▶ Let $E_0 = \emptyset$.
- For i>0, let E_i be E_{i-1} union "expressions of the form c, x, e_1+e_2 , or e_1*e_2 where $e_1,e_2\in E_{i-1}$ ".
- ightharpoonup Let $E = \bigcup_{i > 0} E_i$.

The set E is what we mean by our compact metanotation

To get it: What set is E_1 ? E_2 ?

Could explain statements the same way: What is S_1 ? S_2 ? S_2 ?

Proving Obvious Stuff

All we have is syntax (sets of abstract-syntax trees), but let's get the idea of proving things carefully...

Theorem 1: There exist expressions with three constants.

Our First Theorem

There exist expressions with three constants.

Pedantic Proof: Consider e=1+(2+3). Showing $e\in E_3$ suffices because $E_3\subseteq E$. Showing $2+3\in E_2$ and $1\in E_2$ suffices...

PL-style proof: Consider e=1+(2+3) and definition of E.

Theorem 2: All expressions have at least one constant or variable.

Our Second Theorem

All expressions have at least one constant or variable.

Pedantic proof: By induction on i, for all $e \in E_i$, e has ≥ 1 constant or variable.

- ▶ Base: i = 0 implies $E_i = \emptyset$
- ▶ Inductive: i > 0. Consider arbitrary $e \in E_i$ by cases:
 - $e \in E_{i-1} \ldots$
 - $e = c \dots$
 - $e = x \dots$
 - $e = e_1 + e_2$ where $e_1, e_2 \in E_{i-1} \dots$
 - $lacksymbol{e} e = e_1 * e_2$ where $e_1, e_2 \in E_{i-1} \ldots$

A "Better" Proof

All expressions have at least one constant or variable.

PL-style proof: By $structural\ induction$ on (rules for forming an expression) e. Cases:

- **▶** c . . .
- **▶** *x* . . .
- ▶ $e_1 + e_2 \dots$
- $ightharpoonup e_1 * e_2 \dots$

Structural induction invokes the induction hypothesis on *smaller* terms. It is equivalent to the pedantic proof, and more convenient in PL